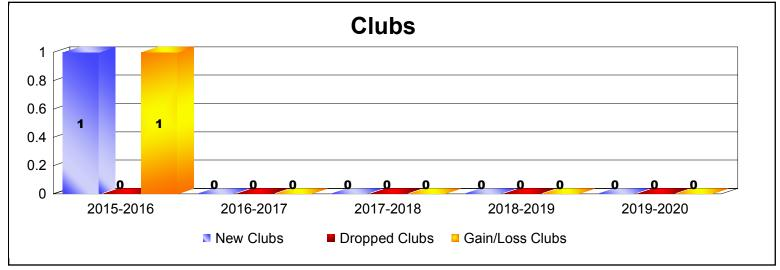
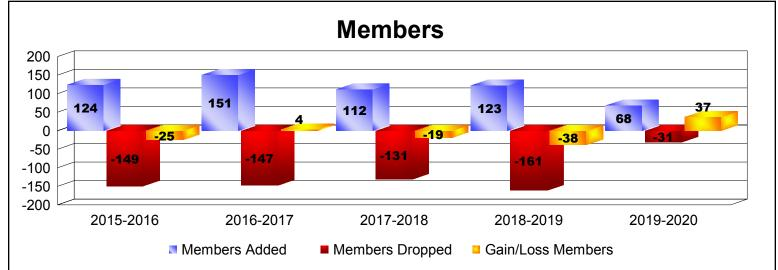
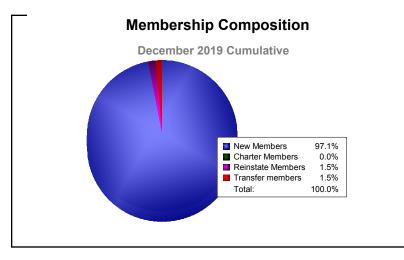
District 110AZ

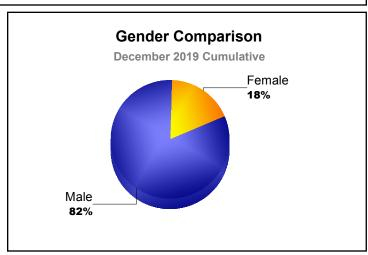
As of December 2019 Cumulative

Year	New Clubs	Dropped Clubs	Gain/ Loss Clubs	New Members	Charter Members	Reinstate Members	Transfer Members	Total Member Added	Total Members Dropped	Gain/ Loss Members
2015-2016	1	0	1	89	20	14	1	124	-149	-25
2016-2017	0	0	0	133	0	12	6	151	-147	4
2017-2018	0	0	0	99	0	9	4	112	-131	-19
2018-2019	0	0	0	109	0	6	8	123	-161	-38
2019-2020	0	0	0	66	0	1	1	68	-31	37
Average	0	0	0	99	4	8	4	116	-124	-8









MBR0065 Page 1 of 1 1/6/2020 4:32:35AM